Quarterly Census of Employment and Wages Business Employment Dynamics April to June 2020

Figure 1

Net change in jobs, seasonally adjusted U.S. and Washington state, second quarter 2002 through second quarter 2020.

Figure 2

Gross job gains and losses, seasonally adjusted, Washington state, second quarter 2002 through second quarter 2020.

Figure 3

Net change in job gains and losses by industry sector, seasonally adjusted, United States, second quarter 2020.

Figure 4

Net change in job gains and losses by industry sector, seasonally adjusted, Washington state, second quarter 2020.

Figure 5

Net change in jobs by industry sector, seasonally adjusted, Washington state, second quarter 2019 and 2020.

Labor Market and Economic Analysis

February 2021



Washington State Business Employment Dynamics Second Quarter 2020



In second quarter 2020, April to June, seasonally adjusted job gains in Washington's private sector totaled 137,589 while job losses from businesses closing or contracting totaled 466,763. The result of these changes was a net loss of 329,174 jobs during the second quarter. These numbers show the key changes in private sector employment, also called Business Employment Dynamics (BED).

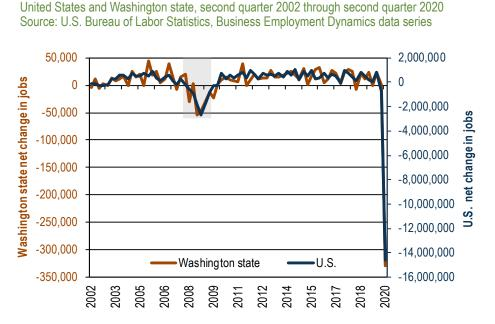
The U.S. Bureau of Labor Statistics' Business Employment Dynamics data series highlights the forces driving labor market dynamics at the state and national levels. Job gains and losses at private business establishments are tracked showing employment changes due to establishment openings or closings versus adding or shedding jobs at existing firms. The most recent BED data cover events through second quarter 2020.

Employment Security Department is an equal opportunity employer/program. Auxiliary aids and services are available upon request to people with disabilities. Language assistance services for limited English proficient individuals are available free of charge. Washington Relay Service: 711.

Net job losses escalate for the state and nation during the second quarter

Nationally, job losses exceeded job gains in all 50 states for a net private sector employment loss of 14,617,000. The large number of jobs lost during the second quarter was tied to efforts undertaken to address the COVID-19 pandemic. Washington state lost 329,174 jobs.

Figure 1 depicts the changing business employment dynamic and compares Washington state to national trends. On a national and state basis, net job gains and losses are sensitive to the business cycle. The jobs lost for Washington state and the nation during second quarter 2020 were impacted by the COVID-19 pandemic. Many business establishments operated under limited capacity or completely shut down, and many workers voluntarily chose to stay home and be classified as unemployed. Consequently, job losses occurred on an unprecedented scale.



Job growth ceased and tuned sharply negative in the U.S. and Washington state in second quarter 2020.

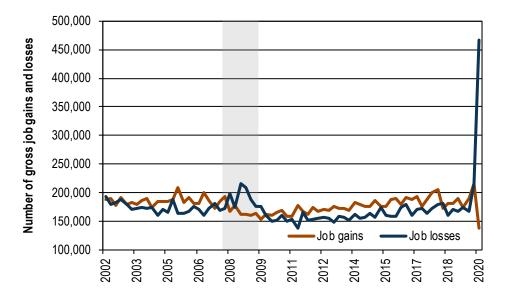
Note: Shaded area is a U.S. recession period.

Figure 1. Net change in jobs, seasonally adjusted

At the national level, gross job gains were 5.7 million at opening and expanding establishments. Closing and contracting establishments lost 20.4 million jobs. Gross job losses were 17.0 percent of private sector employment. Opening establishments provided 1.3 million jobs. Washington state gained 137,589 jobs from new and expanding private businesses and lost 466,763 jobs from businesses closing or contracting for a net loss of 329,174 jobs in second quarter 2020. This compares to a net gain of 980 jobs in first quarter 2020 and a net gain of 22,917 jobs in second quarter 2019.

More labor market information is available at: *www.esd.wa.gov/labormarketinfo* For more on the Business Employment Dynamics data series, visit: *www.bls.gov/bdm* Figure 2 shows the quarterly pattern of gross job gains and losses in Washington state.

Figure 2. Gross job gains and losses, seasonally adjusted Washington state, second quarter 2002 through second quarter 2020 Source: U.S. Bureau of Labor Statistics, Business Employment Dynamics data series



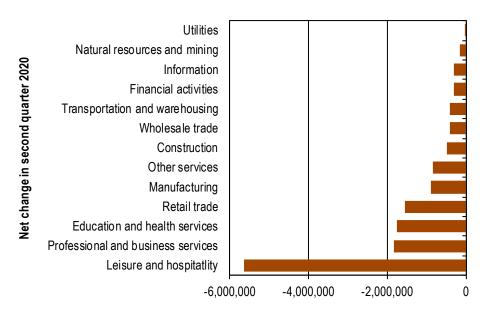
Gross job gains fell while gross job losses rose emphatically in second quarter 2020.

Note: Shaded area is a U.S. recession period.

Nationally, every industry sector lost jobs

The data in *Figure 3* illustrate the net change in industry employment for the U.S. Total private sector employment fell by 14,617,000 in second quarter 2020. Service-providing industries had a seasonally adjusted net loss of 13,077,000 jobs and goods-producing industries posted a net loss of 1,540,000 jobs. In second quarter 2020, all fifteen industry sectors reported job losses compared with three reporting losses during second quarter 2019.

Figure 3. Net change in job gains and losses by industry sector, seasonally adjusted United States, second quarter 2020 Source: U.S. Bureau of Labor Statistics, Business Employment Dynamics data series



Leisure and bospitality reported the most net job losses in second quarter 2020.

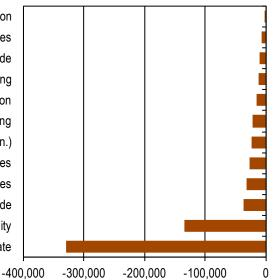
Washington state industry employment change

Figure 4 shows net employment changes in Washington state industry sectors. Total private sector employment had a net decrease of 329,174. Every industry sector reported net job losses in second quarter 2020.

The industries that experienced the most job losses were leisure and hospitality (-135,105), and retail trade (-36,534).

Figure 4. Net change in job gains and losses by industry sector, seasonally adjusted Washington state, second quarter 2020 Source: U.S. Bureau of Labor Statistics, Business Employment Dynamics data series

Information Financial activities Wholesale trade Transportation and warehousing Construction Manufacturing Other services (exc. public admin.) Education and health services Professional and business services Retail trade Leisure and hospitality Total private



In Washington state, leisure and hospitality and retail trade had the most job losses in second quarter 2020.

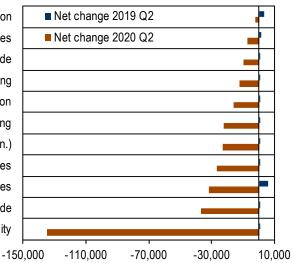
Comparing second quarter 2020 to second quarter 2019 in Washington state (*Figure 5*):

- All 11 private industry sectors had net job losses in second quarter 2020 while all 11 industries had net job gains in second quarter 2019.
- Information had the smallest net change by quarter with a gain of 3,379 jobs in second quarter 2019 compared with a loss of 2,310 in second quarter 2020.
- Leisure and hospitality had the largest net change by quarter with a gain of 915 jobs in second quarter 2019 compared with a loss of 135,105 in second quarter 2020.

Note: data for natural resources, mining and utilities are not disclosed in order to maintain employer confidentiality.

Figure 5. Net change in jobs by industry sector, seasonally adjusted Washington state, first quarter 2019 and 2020 Source: U.S. Bureau of Labor Statistics, Business Employment Dynamics data series





Washington had jobs lost in every industry in second quarter 2020 after having jobs gained in every industry in second quarter 2019.

BED report contacts

Paul Turek, *Economist BED Author* pturek@esd.wa.gov 360-706-3044

Contact an economist online!

We have seven regional economists serving local labor markets in Washington. Regional economists can help you find and use labor-market data, fulfill special data requests and answer questions about the labor market in your area. They serve professionals and organizations in their areas for WorkSource offices, workforce development councils, non-profit organizations, higher education, businesses and the news media. Molly Webster, *QCEW Supervisor* mwebster@esd.wa.gov 360-890-3739 Danell McMillian, *QCEW Research Analyst* Dmcmillian@esd.wa.gov 360-890-3740

Statewide labor economist:

Paul Turek, Ph.D. pturek@esd.wa.gov 360-706-3044

Regional labor economists:

Scott Bailey scott.bailey@esd.wa.gov 360-810-0048

Don Meseck dmeseck@esd.wa.gov 509-607-3267 Ajsa Suljic asuljic@esd.wa.gov 509-734-5928

Doug Tweedy dtweedy@esd.wa.gov 509-434-5278

Anneliese Vance-Sherman, Ph.D. avancesherman@esd.wa.gov 425-258-6315

Jim Vleming jvleming@esd.wa.gov 360-819-3427

Washington state regional labor economist reporting areas



This workforce product was funded by a grant awarded by the U.S. Department of Labor's Employment and Training Administration. The product was created by the recipient and does not necessarily reflect the official position of the U.S. Department of Labor. The Department of Labor makes no guarantees, warranties, or assurances of any kind, expressed or implied, with respect to such information, including any information on linked sites and including, but not limited to, accuracy of the information or its completeness, timeliness, usefulness, adequacy, continued availability, or ownership. This product is copyrighted by the institution that created it. Internal use by an organization and/or personal use by an individual for non-commercial purposes is permissible. All other uses require the prior authorization of the copyright owner.